

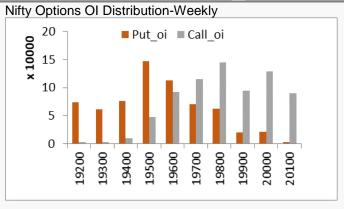
Daily Derivative Report

20TH Oct 2023

Nifty Futures	View
Nifty Active Futures	19619.00
Nifty Active Futures OI	89,55,500
Change in OI	-282500
Premium / Discount	-6.00
Inference	Long Unwinding

Volatility							
India VIX Index	10.90						
Nifty ATM Call IV	7.73						
Nifty ATM Put IV	11.59						
PCR Index Options	0.93						
PCR F&O Total	0.99						

BankNifty Futures	/iew
BankNifty Active Futures	43845.00
BankNifty Active Futures OI	24,16,260
Change in OI	-275745
Premium / Discount	91.00
Inference	Long Unwinding



HIGHLIGHTS:

Nifty futures yesterday closed at 19619 on a negative note with 3.06% Decrease in the open interest indicating Long Unwinding.

Nifty Futures yesterday closed at a discount of -6 points compared to it's previous day premium of 12 points.

BankNifty yesterday closed at 43845 on a negative note with 10.24% Decrease in open interest indicating Long Unwinding,

BankNifty Futures yesterday closed at a premium of 91 points compared to its previous day premium of 165 points.

In Yesterday Trading Session FII's

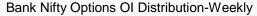
Sold Index Futures to the tune of 392 CR, Bought Index Option worth 29012 CR Bought Stock Futures to the tune of 593 CR

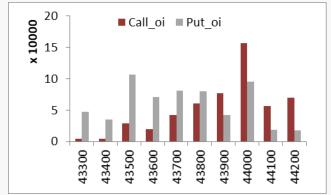
Net Bought in the derivative segment to the tune of 29230 crores.

While in Cash Segment

FII Sold 1094 CR & DII Bought 736 CR

India VIX index is at 10.90 v/s 10.96 ATM CE IV 7.73 & PE IV 11.59





Yesterday Index options PCR is at 0.93 as compared to 0.82

Nifty Put options OI distribution shows that 19500 has highest OI concentration followed by 19600 & 19200 which may act as support for current expiry.

Nifty Call strike 19800 followed by 20000 witnessed significant OI concentration and may act as resistance for current expiry.

BankNifty Put options OI distribution shows that 43500 has highest OI concentration followed 44000 which may act as support for current expiry.

BankNifty Call strike 44000 followed by 44200 witnessed significant OI concentration and may act as resistance for current expiry.

SECURITIES IN BAN PERIOD: BALRAMCHINI, DELTACORP GNFC, IBULHSGFIN, INDIACEM, MANAPPURAM MCX.

Stock Futures - Long Build

Symbol	Fut Price	% Chg	Open Interest	% Chg
BAJAJ-AUTO	5480.50	6.45%	3112500.00	27.18%
NESTLEIND	24114.40	3.41%	341240.00	13.31%
ULTRACEMCO	8542.45	2.86%	1716800.00	7.91%
M&MFIN	282.85	0.52%	52628000.00	7.79%

Stock Futures - Short Build Up

Symbol	Fut Price	% Chg	Open Interest	% Chg
ASTRAL	1839.00	-6.21%	3992593.00	18.48%
IGL	458.95	-4.86%	14015375.00	17.97%
LALPATHLAB	2509.70	-0.16%	1188600.00	16.32%
IPCALAB	946.25	-1.14%	2852850.00	10.47%



Nifty 50 Open Interest (OI) Dashboard

HIGHES	ST OPEN INTER	REST IN NIFT	Y 50 - STC	CKS CE & P	<u>E</u>
NIFTY 50	CE STRIKE	CE OI	СМР	PE Strike	PE OI
ADANIENT	2500	1499100	2405.15	2400	563400
ADANIPORTS	850	1791200	794.15	800	1249600
APOLLOHOSP	5100	308250	4988.95	5000	130500
ASIANPAINT	3400	943000	3101.6	3100	375200
AXISBANK	1020	2470625	993.75	1000	1063750
BAJAJ-AUTO	5500	464750	5480.5	5300	517250
BAJAJFINSV	1700	904000	1636.95	1600	492500
BAJFINANCE	8100	849000	7865.3	7500	278250
BHARTIARTL	960	4228450	945.85	940	1330000
BPCL	360	3522600	353.75	350	1501200
BRITANNIA	4600	307800	4604.05	4400	97200
CIPLA	1250	505700	1223.55	1200	484250
COALINDIA	320	10579800	314.8	280	7501200
DIVISLAB	3800	321200	3646.3	3500	112800
DRREDDY	5700	260875	5635.35	5500	107750
EICHERMOT	3500	241325	3509.7	3300	156275
GRASIM	2000	808925	1976.15	1960	155325
HCLTECH	1300	2037700	1254.8	1200	790300
HDFCBANK	1600	8759300	1517.15	1500	3131150
HDFCLIFE	650	1377200	638.7	630	807400
HEROMOTOCO	3200	452400	3271.6	3100	304800
HINDALCO	500	3117800	480.45	470	1177400
HINDUNILVR	2520	1059300	2547.15	2500	885300
ICICIBANK	1000	3532200	937	950	2020900
INDUSINDBK	1460	2350500	1452.05	1400	1322000

HIGHE	ST OPEN INTE	REST IN NIF	TY 50 – STC	CKS CE & PI	<u>E</u>
NIFTY 50	CE STRIKE	CE OI	СМР	PE Strike	PE OI
INFY	1500	5477200	1416.5	1400	1654400
ITC	460	8137600	450.05	440	5163200
JSWSTEEL	800	1602450	780.2	750	745200
KOTAKBANK	1800	1592800	1741.35	1700	536800
LT	3100	1137600	3061.15	2900	535200
LTIM	5500	208500	5462.3	5200	326100
M&M	1600	1469300	1571.85	1500	504000
MARUTI	11000	558900	10790.8	10500	509900
NESTLEIND	25000	45560	24114.4	23000	42480
NTPC	250	14784000	239.95	220	2499000
ONGC	185	25633300	186.15	185	5848150
POWERGRID	210	5619600	206.3	200	2124000
RELIANCE	2400	4989750	2309.55	2300	1973000
SBILIFE	1400	290250	1350.9	1300	192000
SBIN	600	20758500	572.75	550	5206500
SUNPHARMA	1150	1695400	1141.15	1100	490000
TATACONSUM	920	1570500	895.4	890	495900
TATAMOTORS	700	8911950	668.8	670	3723525
TATASTEEL	130	34864500	125.85	125	9520500
TCS	3600	2224950	3461.5	3500	735000
TECHM	1300	1097400	1175.2	1200	526200
TITAN	3400	985125	3289.15	3100	419250
ULTRACEMCO	8600	185700	8542.45	8400	115500
UPL	630	2761200	613.65	630	990600
WIPRO	420	3568500	395.3	390	2115000

Participant wise Change in Open Interest for Today.

FII	TODAY	PREV DAY	NET	Net 1 Day Ago	DII	TODAY	PREV DAY	NET	Net 1 Day Ago
INDEX FUT	-2717	-7934	-62339	-59622	INDEX FUT	-678	2727	-14842	-14164
INDEX CALL	-26975	-145708	-78981	-52006	INDEX CALL	0	0	0	0
INDEX PUT	26301	-139141	127766	101465	INDEX PUT	8125	0	140490	132365
STK FUT	2442	-17408	-130937	-133379	STK FUT	-480	-8067	-1640044	-1639564
CLIENTS	TODAY	PREV DAY	NET	Net 1 Day Ago	PRO	TODAY	PREV DAY	NET	Net 1 Day Ago
CLIENTS INDEX FUT	TODAY 6653	-16998	NET 39100	Net 1 Day Ago 32447	PRO INDEX FUT	TODAY -3258	PREV DAY 22205	NET 38081	Net 1 Day Ago 41339
	_			, ,	_	_			
INDEX FUT	6653	-16998	39100	32447	INDEX FUT	-3258	22205	38081	41339

Inference:

Sold 2,717 Lots of Index Future, Sold 26,975 Lots of Index Calls, Bought 26,301 Lots of Index Puts, Bought 2,442 Lots of Stock Future,

Daily Derivative Report

20TH Oct 2023

Disclosures:

The following Disclosures are being made in compliance with the SEBI Research Analyst Regulations 2014 (herein after referred to as the Regulations).

- 1. Axis Securities Ltd. (ASL) is a SEBI Registered Research Analyst having registration no. INH000000297. ASL, the Research Entity (RE) as defined in the Regulations, is engaged in the business of providing Stock broking services, Depository participant services & distribution of various financial products. ASL is a subsidiary company of Axis Bank Ltd. Axis Bank Ltd. is a listed public company and one of India's largest private sector bank and has its various subsidiaries engaged in businesses of Asset management, NBFC, Merchant Banking, Trusteeship, Venture Capital, Stock Broking, the details in respect of which are available on www.axisbank.com.
- 2. ASL is registered with the Securities & Exchange Board of India (SEBI) for its stock broking & Depository participant business activities and with the Association of Mutual Funds of India (AMFI) for distribution of financial products and also registered with IRDA as a corporate agent for insurance business activity.
- 3. ASL has no material adverse disciplinary history as on the date of publication of this report.
- 4. I/We, authors (Research team) and the name/s subscribed to this report, hereby certify that all of the views expressed in this research report accurately reflect my/our views about the subject issuer(s) or securities. I/We (Research Analyst) also certify that no part of my/our compensation was, is, or will be directly or indirectly related to the specific recommendation(s) or view(s) in this report. I/we or my/our relative or ASL or its Associate does not have any financial interest in the subject company. Also I/we or my/our relative or ASL or its Associates may have beneficial ownership of 1% or more in the subject company at the end of the month immediately preceding the date of publication of the Research Report. Since associates of ASL are engaged in various financial service businesses, they might have financial interests or beneficial ownership in various companies including the subject company/companies mentioned in this report. I/we or my/our relative or ASL or its associate does not have any material conflict of interest. I/we have not served as director / officer,employee, etc. in the subject company in the last 12-month period.

Research Team

Sr. No	Name	Designation	E-mail
1	Rajesh Palviya	Technical & Derivative Analyst - (Head)	rajesh.palviya@axissecurities.in
2	2 Rahil Vora Derivative Analyst		rahil.vora@axissecurities.in
3	Hemang.Gor	Derivative Analyst	hemang.gor@axissecurities.in

- 5. ASL or its Associates has not received any compensation from the subject company in the past twelve months. I/We or ASL or its Associate has not been engaged in market making activity for the subject company.
- 6. In the last 12-month period ending on the last day of the month immediately preceding the date of publication of this research report, ASL or any of its associates may have:
 - i. Received compensation for investment banking, merchant banking or stock broking services or for any other services from the subject company of this research report and / or;
 - ii. Managed or co-managed public offering of the securities from the subject company of this research report and / or;
 - iii. Received compensation for products or services other than investment banking, merchant banking or stock broking services from the subject company of this research report;

ASL or any of its associates have not received compensation or other benefits from the subject company of this research report or any other third-party in connection with this report.

Term& Conditions:

This report has been prepared by ASL and is meant for sole use by the recipient and not for circulation. The report and information contained herein is strictly confidential and may not be altered in any way, transmitted to, copied or distributed, in part or in whole, to any other person or to the media or reproduced in any form, without prior written consent of ASL. The report is based on the facts, figures and information that are considered true, correct, reliable and accurate. The intent of this report is not recommendatory in nature. The information is obtained from publicly available media or other sources believed to be reliable. Such information has not been independently verified and no guaranty, representation of warranty, express or implied, is made as to its accuracy, completeness or correctness. All such information and opinions are subject to change without notice. The report is prepared solely for informational purpose and does not constitute an offer document or solicitation of offer to buy or sell or subscribe for securities or other financial instruments for the clients. Though disseminated to all the customers simultaneously, not all customers may receive this report at the same time. ASL will not treat recipients as customers by virtue of their receiving this report.

Daily Derivative Report

20TH Oct 2023

Disclaimer:

Nothing in this report constitutes investment, legal, accounting and tax advice or a representation that any investment or strategy is suitable or appropriate to the recipient's specific circumstances. The securities and strategies discussed and opinions expressed, if any, in this report may not be suitable for all investors, who must make their own investment decisions, based on their own investment objectives, financial positions and needs of specific recipient.

This report may not be taken in substitution for the exercise of independent judgment by any recipient. Each recipient of this report should make such investigations as it deems necessary to arrive at an independent evaluation of an investment in the securities of companies referred to in this report (including the merits and risks involved), and should consult its own advisors to determine the merits and risks of such an investment. Certain transactions, including those involving futures, options and other derivatives as well as non-investment grade securities involve substantial risk and are not suitable for all investors. ASL, its directors, analysts or employees do not take any responsibility, financial or otherwise, of the losses or the damages sustained due to the investments made or any action taken on basis of this report, including but not restricted to, fluctuation in the prices of shares and bonds, changes in the currency rates, diminution in the NAVs, reduction in the dividend or income, etc. Past performance is not necessarily a guide to future performance. Investors are advise necessarily a guide to future performance. Investors are advised to see Risk Disclosure Document to understand the risks associated before investing in the securities markets. Actual results may differ materially from those set forth in projections. Forward-looking statements are not predictions and may be subject to change without notice.

ASL and its affiliated companies, their directors and employees may; (a) from time to time, have long or short position(s) in, and buy or sell the securities of the company(ies) mentioned herein or (b) be engaged in any other transaction involving such securities or earn brokerage or other compensation or act as a market maker in the financial instruments of the company(ies) discussed herein or act as an advisor or investment banker, lender/borrower to such company(ies) or may have any other potential conflict of interests with respect to any recommendation and other related information and opinions. Each of these entities functions as a separate, distinct and independent of each other. The recipient should take this into account before interpreting this document.

ASL and / or its affiliates do and seek to do business including investment banking with companies covered in its research reports. As a result, the recipients of this report should be aware that ASL may have a potential conflict of interest that may affect the objectivity of this report. Compensation of Research Analysts is not based on any specific merchant banking, investment banking or brokerage service transactions. ASL may have issued other reports that are inconsistent with and reach different conclusion from the information presented in this report.

Neither this report nor any copy of it may be taken or transmitted into the United State (to U.S. Persons), Canada, or Japan or distributed, directly or indirectly, in the United States or Canada or distributed or redistributed in Japan or to any resident thereof. If this report is inadvertently sent or has reached any individual in such country, especially, USA, the same may be ignored and brought to the attention of the sender. This report is not directed or intended for distribution to, or use by, any person or entity who is a citizen or resident of or located in any locality, state, country or other jurisdiction, where such distribution, publication, availability or use would be contrary to law, regulation or which would subject ASL to any registration or licensing requirement within such jurisdiction. The securities described herein may or may not be eligible for sale in all jurisdictions or to certain category of investors.

The Disclosures of Interest Statement incorporated in this document is provided solely to enhance the transparency and should not be treated as endorsement of the views expressed in the report. The Company reserves the right to make modifications and alternations to this document as may be required from time to time without any prior notice. The views expressed are those of the analyst(s) and the Company may or may not subscribe to all the views expressed therein.

Copyright in this document vests with Axis Securities Limited.

Axis Securities Ltd, Unit No.1001, 10th Floor, Level-6, Q2 Building, Aurum, Q Parc, Plot No. 4/1, TTC, Thane – Belapur Road, Ghansoli, Navi Mumbai. – 400 710.Compliance Officer: Anand Shaha, Email: compliance.officer@axisdirect.in, Tel No: 022-42671582. SEBI-Portfolio Manager Reg. No. INP000000654



